

Cosmic transparency and acceleration

R. F. L. Holanda^{1,2,3,*} S. H. Pereira^{4,†} and Deepak Jain^{5‡}

¹*Departamento de Física,
Universidade Federal de Sergipe,
49100-000 – São Cristovão - SE, Brazil,*

²*Departamento de Física,
Universidade Federal de Campina Grande,
58429-900 – Campina Grande - PB, Brazil,*

³*Departamento de Física,
Universidade Federal do Rio Grande do Norte,
59078-970 – Natal - RN, Brazil,*

⁴*Universidade Estadual Paulista (Unesp)
Faculdade de Engenharia, Guaratinguetá
Departamento de Física e Química
12516-410 – Guaratinguetá - SP, Brazil*

⁵*Deen Dayal Upadhyaya College,
University of Delhi, Sector 3,
Dwarka, New Delhi 110078, India*

In this paper, by considering an absorption probability independent of photon wavelength, we show that current type Ia supernovae (SNe Ia) and gamma ray burst (GRBs) observations plus high-redshift measurements of the cosmic microwave background (CMB) radiation temperature support cosmic acceleration regardless of the transparent-universe assumption. Two flat scenarios are considered in our analyses: the Λ CDM model and a kinematic model. We consider $\tau(z) = 2\ln(1+z)^\varepsilon$, where $\tau(z)$ denotes the opacity between an observer at $z=0$ and a source at z . This choice is equivalent to deforming the cosmic distance duality relation as $D_L D_A^{-1} = (1+z)^{2+\varepsilon}$ and, if the absorption probability is independent of photon wavelength, the CMB temperature evolution law is $T_{CMB}(z) = T_0(1+z)^{1+2\varepsilon/3}$. By marginalizing on the ε parameter, our analyses rule out a decelerating universe at 99.99 % c.l. for all scenarios considered. Interestingly, by considering only SNe Ia and GRBs observations, we obtain that a decelerated universe indicated by $\Omega_\Lambda \leq 0.33$ and $q_0 > 0$ is ruled out around 1.5σ c.l. and 2σ c.l., respectively, regardless of the transparent-universe assumption.

I. INTRODUCTION

The present stage of cosmic acceleration was proposed almost 20 years ago due to an unexpected dimming in the observed light of type Ia supernovae (SNe Ia) [1, 2]. In general relativity with a homogeneous and isotropic space-time, such cosmic behavior requires the existence of an extra component called dark energy whose main characteristic is a negative pressure that overcomes the attractive character of matter. Nowadays, the existence of cosmic acceleration has been confirmed by several other complementary independent probes, such as the cosmic microwave background (CMB), the Hubble parameter and baryon acoustic oscillations (BAO) [3, 4, 5]. However, even after 20 years we still do not know if the energy density of this unknown component is constant or varies in time and space (see the excellent reviews in Refs. [6, 7]). On the other hand, the cosmic acceleration scenario also originated the discussion about possible modifications of general relativity in order to explain the

*Electronic address: holandarfl@gmail.com

†Electronic address: shpereira@feg.unesp.br

‡Electronic address: djain@ddu.du.ac.in

acceleration without dark energy [8, 9, 10]. Knowing whether dark energy exists and characterizing its equation of state is perhaps the greatest challenge in modern cosmology.

Alternative scenarios that could contribute to the evidence for this acceleration or even mimic the behavior of dark energy have been proposed over the years. Some examples include a possible intrinsic evolution in type Ia supernovae luminosity [11, 12], local Hubble bubble effects [13, 14], or a high redshift and replenishing dust mechanism [15, 16, 17]. However, these hypotheses were not supported by data (see, for instance, Sec. 4.2 in Ref. [16] and Refs. [17] and [18]). On the other hand, there are some cosmic opacity sources that could influence astronomical photometric measurements. For SNe Ia observations the inferred opacities of the following sources are model dependent: the Milky Way, the host galaxy, intervening galaxies, and the intergalactic medium [12, 14, 19, 20, 21, 22]. Another possible source is the oscillation of photons propagating in extragalactic magnetic fields, which could convert the photons into very light axions or chameleon fields [24, 25, 26, 27, 41]. Although such kinds of effects are very small, they may become significant at cosmological scales, imprinting signatures on electromagnetic radiation. The contribution of these effects have been investigated in CMB, radio and optical sources (see [28] and references therein). In this context, the authors of Ref. [29] considered only SNe Ia data (Union2) and two different scenarios with cosmic absorption (epoch-dependent and -independent absorption). The authors were able to validate the Λ CDM (flat) description with a high value for the cosmological constant Ω_Λ in the extreme limit of perfect cosmic transparency (negligible cosmic absorption).

The question of whether some cosmic opacity has influence on photometric measurements of distant SNe Ia remains open [22]. If some extra dimming is still present, the SNe Ia observations will give us questionable values for main cosmological parameters and, consequently, for the acceleration rate. From a theoretical point of view, the opacity affects the fundamental relation between the luminosity distance D_L and angular diameter distance D_A the so-called cosmic distance duality relation $D_L D_A^{-1} = (1+z)^2$ [30]. In this way, several cosmic opacity tests have been performed recently. The authors of Refs. [31, 32] used angular diameter distances from BAO measurements and luminosity distances from SNe Ia data in a Λ CDM framework to constrain the optical depth of the Universe. The results indicated a transparent Universe, although not with significant precision. Several works exploring cosmic opacity considered a cosmic distance duality relation deformed by a ε parameter, as $D_L D_A^{-1} = (1+z)^{2+\varepsilon}$. For instance, the authors of Refs. [25, 26] used current measurements of the expansion rate $H(z)$ and SNe Ia data in a flat Λ CDM model and showed that a transparent universe is in agreement with the data considered ($\varepsilon \approx 0$). $H(z)$ data and luminosity distances of gamma ray bursts (GRBs) and SNe Ia in Λ CDM and ω CDM flat models were considered to explore the possible existence of an opacity at higher redshifts ($z > 2$) [33]. Again, the results indicated the transparency of the universe, but with large error bars. Cosmological model independent analyses were also performed: the authors of Refs. [34, 35] used current measurements of the expansion rate $H(z)$ and SNe Ia data, those of Ref. [36] considered angular diameter distances from galaxy clusters and SNe Ia data, and, finally, the authors of Ref. [37] used 32 old passive galaxies and SNe Ia data. No significant opacity was found from these studies, although the results do not completely rule out the presence of some dimming source.

For the CMB temperature evolution law, if the cosmic expansion is adiabatic, the universe is isotropic and homogeneous, and the CMB spectrum at $z \approx 1100$ (decoupling redshift) is that of a blackbody; it will remain a blackbody, obeying the temperature evolution law $T_{CMB}(z) = T_0(1+z)$, where T_0 is 2.725 ± 0.0013 K [38, 39, 40]. However, although the present CMB spectrum is consistent with a blackbody (deviations are less than 50 parts per million), $T_{CMB}(z)$ measurements at intermediate and high redshifts are required to test the temperature law in the past. This $T_{CMB}(z)$ prediction can be violated if some mechanism acts upon this radiative component [42, 43]. Adiabatic photon production (or destruction) or deviations from isotropy and homogeneity could modify this scaling [41]. Moreover, a source of dimming material (unless in perfect thermal equilibrium with

the CMB) would tend to change its blackbody spectrum. Infrared emission can also occur after absorption of visible photons by a diffuse component of intergalactic dust, besides discrete sources (dusty star-forming galaxies) [44, 45, 46].

Other previously cited mechanisms, such as axion-photon conversion induced by intergalactic magnetic fields [27, 28, 47], could cause excessive spectral distortion of the cosmic microwave background, also, those with scalar fields with a nonminimal coupling to the electromagnetic Lagrangian [48, 49, 50, 51, 52], which could produce deviation from standard results. Thus, we may consider a temperature law deformed as $T_{CMB}(z) = T_0(1+z)^{1-\beta}$, where the (constant) parameter β has been limited by different data sets: for $z < 1$, $T_{CMB}(z)$ can be obtained via the Sunyaev-Zel'dovich effect (SZE) [53, 54], while for $z > 1$, $T_{CMB}(z)$ has been measured from the analysis of quasar absorption line spectra [55]. As a result, we may quote $\beta = 0.041^{+0.038}_{-0.041}$ (1σ) from Ref. [56] and, more recently, the authors of Ref. [57] found $\beta = 0.022 \pm 0.018$ (1σ). In Ref.[58] the authors showed that if the cosmic distance duality relation is violated, the black body spectrum changes to a greybody spectrum. By using the FIRAS/COBE data, they put a limit of the order of 0.01% on the possible deviation from the cosmic distance duality relation. However, this limit was obtained by using the radiation coming from the surface of last scattering at $z = 1100$, so limits at low and intermediate redshifts also have to be considered.

Very recently, the authors of Ref. [59] proposed an interesting and simple relation between β and ε in the presence of a dimming agent. By considering an absorption probability independent of photon wavelength (and preservation of the CMB blackbody spectrum), they found $\beta = -\frac{2}{3}\varepsilon$. By using the results on ε from Refs. [25, 26] together with direct constraints on β from Ref. [60], they found a competitive constraint on β : $\beta = 0.004 \pm 0.016$ (1σ). More recently, this method was performed with more data in Ref. [61] and the value $\beta = 0.0076 \pm 0.008$ (1σ) was obtained.

In this work, unlike in previous analyses, where the main aim was to constrain the cosmic opacity by using SNe Ia (or GRBs) and other cosmic opacity free data sets, such as BAO and $H(z)$ we use three cosmic-transparency-dependent data sets, namely, SNe Ia [62], GRBs [63] and $T_{CMB}(z)$, to constrain cosmological parameters by adding ε as a free parameter in the analyses. In other words, we relax the cosmic transparency assumption in order to verify the cosmic acceleration. We consider two flat scenarios: Λ CDM and a kinematic model based on a parametrization of the deceleration parameter $q(z)$. By considering departures from standard cosmology, such as $D_L D_A^{-1} = (1+z)^{2+\varepsilon}$, we show that combinations of SNe Ia, GRB observations, and T_{CMB} confirm the cosmic acceleration at 99.99% c.l. in both scenarios (marginalizing on ε parameter). Our results are obtained by assuming an absorption probability independent of photon wavelength; in such a framework, the $T_{CMB}(z)$ measurements can be added in the analyses via a deformed temperature evolution law, such as $T_{CMB}(z) = T_0(1+z)^{1-\beta}$ (with $\beta = -\frac{2}{3}\varepsilon$) [59]. By considering only SNe Ia and GRB observations we obtain that $\Omega_\Lambda \leq 0.33$ (decelerated expansion) is ruled out around 1.5σ c.l. and $q_0 > 0$ is ruled out at 2σ c.l..

This paper is organized as follows: In Section II we briefly describe the method. The cosmological data are presented in Section III, and the analyses and results are described in Section IV. Finally, we conclude in Section V.

II. BASIC EQUATIONS

A. Cosmic opacity and luminosity distance

In this section we explain the method used in this paper. The methodology used in this analyses is similar to the earlier work in Refs. [25, 26]. When cosmic opacity is taken into account the distance moduli derived from SNe Ia are systematically affected, increasing their luminosity distances. If one considers $\tau(z)$ as the opacity between an observer at $z = 0$ and a source at z , the flux received by the observer is attenuated by a factor $e^{-\tau(z)}$. In this context, the observed luminosity distance ($D_{L,obs}$)

is related to the true luminosity distance ($D_{L,true}$) by

$$D_{L,obs}^2 = D_{L,true}^2 e^{\tau(z)}. \quad (1)$$

Thus, the *observed* magnitude distance modulus is given by

$$m_{obs}(z) = m_{true}(z) + 2.5(\log e)\tau(z). \quad (2)$$

In this work we perform the analysis based on luminosity distance from two different approaches: a flat Λ CDM cosmology and a kinematic model with a parametrization for the deceleration parameter $q(z)$.

1. The flat Λ CDM model

In a flat Λ CDM model the luminosity distance is given by

$$D_{L,true}(z) = (1+z)c \int_0^z \frac{dz'}{H(z')}, \quad (3)$$

where c is the speed of light and

$$H(z) = H_0 E(z, \mathbf{p}) = H_0 [\Omega_M(1+z)^3 + (1-\Omega_M)]^{1/2}. \quad (4)$$

In the above expressions, $\Omega_M = 1 - \Omega_\Lambda$ stands for the matter density parameter measured today, Ω_Λ is the cosmological constant density parameter and H_0 is the Hubble constant.

2. The kinematic approach

For the kinematic approach, we consider the deceleration parameter, given by $q = -\frac{\ddot{a}}{aH^2}$, where $H = \dot{a}/a$ is the Hubble parameter and $a(t) = (1+z)^{-1}$, from which one may write

$$q(z) = \frac{1+z}{H} \frac{dH}{dz} - 1 = \frac{1}{2} \frac{d \ln H^2}{d \ln(1+z)} - 1. \quad (5)$$

In this approach, we use one of the most frequently used parametrization of $q(z)$ [64, 65, 66],

$$q(z) = q_0 + q_1 \frac{z}{1+z}, \quad (6)$$

where q_0 is the current deceleration parameter value and the second term has the property that in the infinite past $q \rightarrow q_0 + q_1$. Such a parametrization mimics the behavior of a wide class of accelerating dark energy models. Since we expect the Universe to be matter-dominated at early times, which implies $q(z \gg 1) = 1/2$, we have $q_0 + q_1 = 1/2$, from which Eq. (6) becomes

$$q(z) = \left(q_0 + \frac{z}{2} \right) \frac{1}{1+z}. \quad (7)$$

Then, the luminosity distance in terms of q can be written as

$$D_{L,true}(z) = \frac{(1+z)c}{H_0} \int_0^z \exp \left[- \int_0^u [1 + q(u)] d \ln(1+u) \right] du. \quad (8)$$

At this point it is worth stressing that in previous work the cosmic opacity was taken as $\tau(z) = 2\varepsilon z$. The authors argued that for small ε and $z \leq 1$ this is equivalent to deforming the cosmic distance duality relation (CDDR) as $D_L D_A^{-1} = (1+z)^{2+\varepsilon}$. However, in order to obtain more robust results, we do not exactly follow this approach, as we are using data sets that are also present at higher redshift. So, a complete expression for the *observed* distance modulus is used, which can be obtained from the deformed CDDR, $D_{L,obs} = D_{L,true}(1+z)^\varepsilon$, such as

$$m_{obs}(z) = m_{true}(z) + 5 \log(1+z)^\varepsilon. \quad (9)$$

Then, the $\tau(z)$ function in our case is $\tau(z) = 2 \ln(1+z)^\varepsilon$.

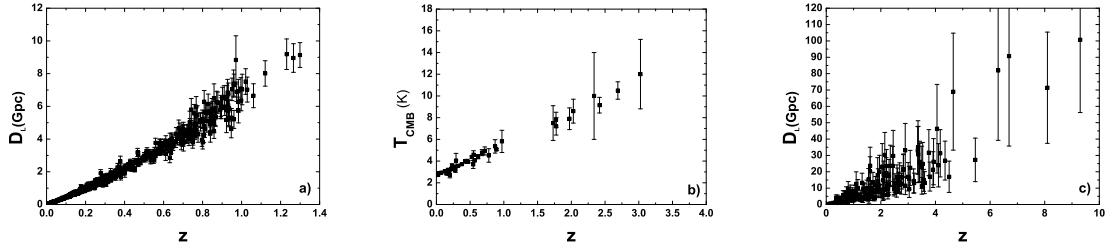


FIG. 1: In Fig.(a) we plot the 740 luminosity distances of SNe Ia [62]. In Fig.(b) we plot the 42 T_{cmb} measurements. In Fig.(c) we plot the 162 luminosity distances of GRBs [63].

B. Cosmic opacity and CMB temperature law

We have seen that luminosity distance is affected by a departure from cosmic transparency, since flux goes inversely with the square of luminosity distance. Changes also occur in the CMB temperature law. Deviations of the standard CMB temperature law have been written using the parametrization $T_{CMB}(z) = T_0(1+z)^{1-\beta}$, where β is a constant. This scaling is presumed to be a consequence of photon number and radiation entropy nonconservation [43, 67]. Actually, β may be a function of redshift, but since a possible deviation is expected to be small, a constant β can be justified by current error bars. In this context, the authors of Ref. [59] considered the CMB spectrum in presence of a dimming source (as dust or axion-photon conversion) and by assuming that the photon survival probability is independent of wavelength, they found a direct relation between ε and β : $\beta = -\frac{2}{3}\varepsilon$. In this way, we have

$$T_{CMB}(z, \varepsilon) = T_0(1+z)^{1+2\varepsilon/3}. \quad (10)$$

This equation and Eq. (9) are crucial for our analyses. However, as it is well known, a photon dimming is expected to be stronger at high photon energies, so one must be careful when using indirect bounds on SNe Ia or GRB brightness coming from $T_{CMB}(z)$ measurements. In this way, in Table I we show recent constraints on ε parameter from observations at different wavelengths: optical from SNe Ia observations, microwave obtained from $T_{CMB}(z)$ measurements considered in this paper (see next section) by using Eq. (10), X-ray from gas mass fraction (GMF) measurements and gamma-ray from GRBs observations. As one may see, the obtained values for ε from different wavelengths are in full agreement with each other within 1σ , so, the relation $\beta = -\frac{2}{3}\varepsilon$ is verified with observational data and it will be used in our analyses.

At this point, it is worth commenting that the authors of Ref.[68] considered a source with a blackbody spectrum (BBS) at temperature T_{BBS} and they obtained that if $T_{BBS}(z) = T_{0BBS}(1+z)^{1+\varepsilon}$, the CDDR for blackbody sources should change for $D_L = D_A(1+z)^{2(1+\varepsilon)}$. The authors introduced a species of dark radiation particles to which photon energy density is transferred and obtained $\varepsilon < 4.5 \times 10^{-3}$ at 2σ c.l. by using Planck data [5]. However, Eq. (10) is more general since it relates possible departures from the standard CDDR (at any band in the electromagnetic spectrum used to obtain D_L) with possible departures from the CMB temperature evolution law. The basic assumption is that the probability that photons are created or destroyed is independent of their wavelength.

III. DATA

In this paper, we consider the following data sets:

- 740 SNe Ia distance moduli from the JLA compilation [62] obtained through the SALT II fitter [72]. The distance modulus of a SNe Ia is obtained by a linear relation from its light curve as

TABLE I: Constraints on ε from several wavelength observations. The values of works with the symbol * were obtained considering an absorption probability independent of photon wavelength.

Reference	Data set	Model	$\tau(z)$	ε (1σ)
[25]	307 SNe Ia + 10 $H(z)$	flat Λ CDM	$2\varepsilon z$	$-0.01^{+0.06}_{-0.04}$
[26]	307 SNe Ia + 12 $H(z)$	flat Λ CDM	$2\varepsilon z$	$-0.04^{+0.04}_{-0.03}$
[34]	581 SNe Ia + 28 $H(z)$	model independent	$2\varepsilon z$	0.017 ± 0.052
[33]	581 SNe Ia + 19 $H(z)$	flat Λ CDM	εz	0.02 ± 0.055
[33]	59 GRB + 19 $H(z)$	flat Λ CDM	εz	0.06 ± 0.18
[33]	581 SNe Ia + 19 $H(z)$	flat XCDM	εz	0.015 ± 0.060
[33]	59 GRB + 19 $H(z)$	flat XCDM	εz	0.057 ± 0.21
[35]	740 SNe Ia + 19 $H(z)$	model independent	$2\varepsilon z$	$0.044^{+0.078}_{-0.080}$
[71]	40 GMF + 38 $H(z)$	flat Λ CDM	$2\varepsilon z$	0.03 ± 0.08
[71]	42 GMF + 38 $H(z)$	flat Λ CDM	$2\varepsilon z$	0.05 ± 0.13
[37]	580 SNe Ia + 32 galaxy ages	model independent	$2\varepsilon z$	0.016 ± 0.040
[56]*	13 $T_{CMB}(z)$	model independent	$2 \ln(1+z)^\varepsilon$	$-0.06^{+0.060}_{-0.60}$
[57]*	104 $T_{CMB}(z)$	model independent	$2 \ln(1+z)^\varepsilon$	-0.033 ± 0.027
This paper*	42 $T_{CMB}(z)$	model independent	$2 \ln(1+z)^\varepsilon$	-0.02 ± 0.04

$\mu = m_b - (M - \alpha x_1 + \beta C)$, where m_b is the observed rest-frame B-band peak magnitude of the SNe Ia, x_1 is the time stretching of the light curve, C is the supernova color at maximum brightness, M is the absolute magnitude, and α and β are the shape and color corrections of the light curve. One can fix the values of M , α and β for different models. Here we use the bounds on these parameters given by [62] for Λ CDM model: $M = -19.05 \pm 0.02$, $\alpha = 0.141 \pm 0.006$ and $\beta = 3.101 \pm 0.075$. It has been observed that α and β act like global parameters, regardless of the prior cosmological model one chooses to determine the distance modulus of each SNe Ia (see Fig. 1a). The data points include statistical plus systematic errors.

- 162 GRB distance moduli from Ref. [63]. This sample is in redshift range $0.033 \leq z \leq 9.3$ (see Fig. 1c). Basically, the authors of Ref. [63] used the Union2.1 compilation at redshifts close to GRBs to calibrate the Amati relation [73]. It relates the peak photon energy of a GRB with its isotropically equivalent radiated energy. By fitting a power law with an intrinsic scatter where SNe Ia and GRBs overlap, the parameters of the fit could be used to determine the distance moduli of the GRBs at higher redshifts and their respective uncertainty. A possible redshift dependence of the correlation and its effect on the GRB Hubble diagram was tested and no significant redshift dependence was found.
- 42 $T_{CMB}(z)$ data. The current CMB temperature, $T_0 = 2.725 \pm 0.0013$ K, is estimated from the COBE satellite [38, 39, 40]. From the method based on multi-frequency SZE observations towards galaxy clusters we have used 31 data: 13 from Ref. [56] ($0.023 \leq z \leq 0.55$) and 18 from Ref. [74] ($0.037 \leq z \leq 0.972$). For high redshifts (10 points) we have used $T_{CMB}(z)$ obtained from observations of spectral lines [75, 76, 77, 78, 79, 80]. In total, this represents 42 observations of the CMB temperature at redshifts between 0 and 3.025 (see Fig. 1b).

IV. ANALYSES AND RESULTS

We obtain the constraints on the set of parameters \mathbf{p} , where $\mathbf{p} = (\Omega_\Lambda)$ and $\mathbf{p} = (q_0)$ when the flat Λ CDM and the kinematic approach are considered, respectively, based on the evaluation of the likelihood distribution function, $\mathcal{L} \propto e^{-\chi^2/2}$, with

$$\chi^2 = \sum_{i=1}^{740} \frac{[m_{obs}(z_i) - 5 \log D_{L,true}(z_i, \mathbf{p}) - \mu_0 - 5 \log(1 + z_i)^\varepsilon]^2}{\sigma_{m_{SNeIa}}^2} + \sum_{i=1}^{42} \frac{[T_{obs}(z_i) - T_{CMB}(z_i, \varepsilon)]^2}{\sigma_{T_{obs}}^2} + \sum_{i=1}^{162} \frac{[m_{obs}(z_i) - 5 \log D_{L,true}(z_i, \mathbf{p}) - \mu_0 - 5 \log(1 + z_i)^\varepsilon]^2}{\sigma_{m_{GRB}}^2} \quad (11)$$

where $\sigma_{m_{SNeIa}}^2$, $\sigma_{m_{GRB}}^2$ and $\sigma_{T_{obs}}^2$ are the error associated to SNe Ia and GRB distance moduli and the error of the $T_{CMB}(z)$ measurements, respectively. $D_{L,true}$ is given by equations (3) and (8) for Λ CDM and kinematic frameworks, respectively, $T_{CMB}(z, \varepsilon)$ is given by Eq. (10). The quantity μ_0 is the so-called nuisance parameter: $\mu_0 = 25 - 5 \log H_0$.

As is commonly done in the literature, all of the results in our analyses from SNe Ia and GRB data are derived by marginalizing the likelihood function over the pertinent nuisance parameter [16, 82] (see also the section III in Ref.[81]). Then, one may obtain a new likelihood distribution function, $\tilde{\mathcal{L}} \propto e^{-\tilde{\chi}^2/2}$, where $\tilde{\chi}^2$ is given by

$$\tilde{\chi}^2 = a_{SNe} - \frac{b_{SNe}^2}{c_{SNe}} + \ln\left(\frac{c_{SNe}}{2\pi}\right) + a_{GRB} - \frac{b_{GRB}^2}{c_{GRB}} + \ln\left(\frac{c_{GRB}}{2\pi}\right) + \sum_{i=1}^{42} \frac{[T_{obs}(z_i) - T_{CMB}(z_i, \varepsilon)]^2}{\sigma_{T_{obs}}^2} \quad (12)$$

with

$$\begin{aligned} a_{SNe/GRB} &= \sum_{SNe/GRB} \frac{[m_{(SNe/GRB)obs}(z_i) - m^*(z_i, \mathbf{p})]^2}{\sigma_{m_{SNe/GRB}}^2} \\ b_{SNe/GRB} &= \sum_{SNe/GRB} \frac{[m_{(SNe/GRB)obs}(z_i) - m^*(z_i, \mathbf{p})]}{\sigma_{m_{SNe/GRB}}^2} \\ c_{SNe/GRB} &= \sum_{SNe/GRB} \frac{1}{\sigma_{m_{(SNe/GRB)obs}}^2}. \end{aligned} \quad (13)$$

In this equation $m^*(z_i, \mathbf{p}) = 5 \log D_{L,true}(z_i, \mathbf{p}) + 5 \log(1 + z_i)^\varepsilon$.

Our results for the flat Λ CDM model from the SNe Ia and GRB observations are plotted in Fig.(2a). All contours are for 68.3%, 95.4% and 99.73% c.l.. By using exclusively the SNe Ia data (black solid line), we obtain $\Omega_\Lambda = 0.58_{-0.37-0.56}^{+0.37+0.40}$ and the absorption parameter $\varepsilon = 0.06_{-0.31-0.37}^{+0.28+0.37}$ for 68.3% and 95.4% c.l.. As one may see, although distance moduli of SNe Ia have been obtained in a Λ CDM framework, the analysis by using only SNe Ia data supports a decelerated expansion even within 68.3% c.l. if some cosmic absorption mechanism is present. Moreover, the Einstein-de Sitter model ($\Omega_M = 1$) and de Sitter model ($\Omega_M = 0$) are allowed almost within 95.4% c.l.. Thus, as stressed in Ref. [29], an accelerating dark energy component must be invoked via SNe Ia data only in a transparent universe. By using exclusively the GRB data (red dash-dotted line), we obtain $\Omega_\Lambda \leq 0.79$ for 68.3% and no limits are obtained for 95.4% and 99.73% c.l. on the parameter space. The absorption parameter in this case is: $\varepsilon = 0.17_{-0.13-0.22}^{+0.13+0.22}$ for 68.3% and 95.4% c.l.. From the joint analysis by using SNe Ia and GRB observations (filled region) one may see that a decelerated universe is allowed only within 95.4% c.l.. We obtain $\Omega_\Lambda = 0.61_{-0.26-0.42-0.56}^{+0.25+0.35+0.39}$ for 68.3%, 95.4% and 99.73% c.l. (two free parameters).

Now, if one assumes an absorption probability independent of photon wavelength, $T_{CMB}(z)$ measurements can be added to analyses via a deformed temperature evolution law, such as $T_{CMB}(z) = T_0(1+z)^{1+\frac{2}{3}\varepsilon}$ [59]. In Fig.(2b), from $T_{CMB}(z)$ data (blue dashed line), the absorption parameter is $\varepsilon = -0.02 \pm 0.04 \pm 0.07$ for 68.3% and 95.4% c.l. and no limit on Ω_Λ is obtained. On the other hand, in a joint analysis involving SNe Ia, GRB data, as well as $T_{CMB}(z)$, tighter limits on $(\Omega_\Lambda, \varepsilon)$ plane are obtained and a cosmic acceleration is allowed with high confidence level (filled region) even if there is some cosmic achromatic absorption mechanism. In this case we obtain: $\Omega_\Lambda = 0.74_{-0.04-0.07-0.12}^{+0.04+0.06+0.11}$ for 68.3%, 95.4% and 99.99% (two free parameters). In Fig.(4a) we plot the likelihood of Ω_Λ by

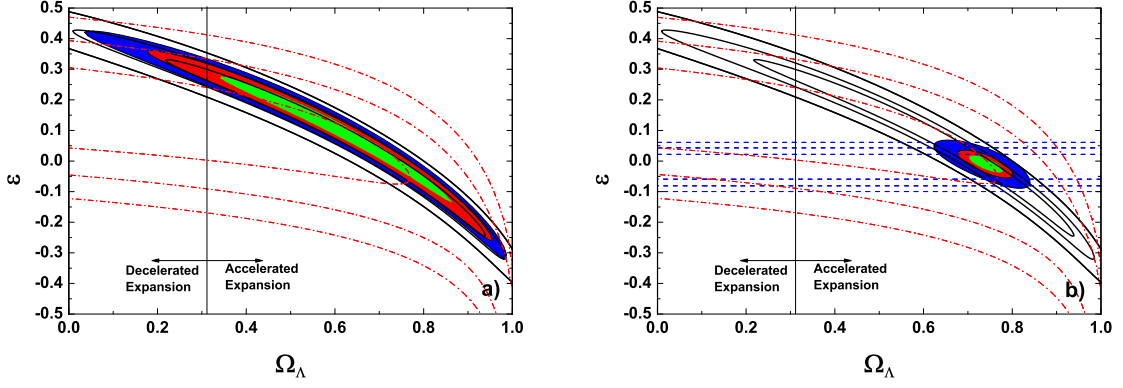


FIG. 2: In Fig.(a) the black solid and red dash-dotted lines correspond the analyses using SNe Ia and GRBs, respectively, within the flat Λ CDM framework. In Fig.(b) the black solid, red dash-dotted and blue dashed lines correspond to the analyses using SNe Ia, GRBs and $T_{CMB}(z)$, respectively, within the flat Λ CDM framework. The filled contours are from the joint analysis. All contours are for 68.3%, 95.4% and 99.73% c.l. (except for the filled region in Fig.(b), for this case the contours are for 68.3%, 95.4% and 99.99%).

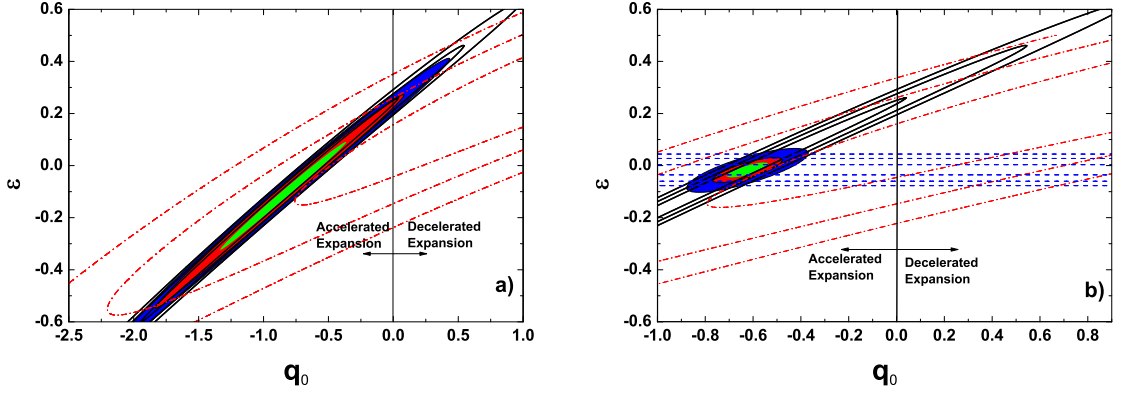


FIG. 3: In Fig.(a) the black solid and red dash-dotted lines correspond the analyses using, separately, SNe Ia and GRBs, respectively, within the kinematic model. The filled contours are from the joint analysis. In Fig.(b) the black solid, red dash-dotted and blue dashed lines correspond the analyses by using, separately, SNe Ia, GRBs and $T_{CMB}(z)$, respectively within the kinematic framework. The filled contours are from the joint analysis. All contours are for 68.3%, 95.4% and 99.73% c.l. (except for the filled region in Fig.(b), for this case: 68.3%, 95.4% and 99.99%).

marginalizing on the ε parameter (by using a flat prior $-1 \leq \varepsilon \leq 1$). As one may see, by considering only SNe Ia and GRB observations we obtain that $\Omega_\Lambda \leq 0.33$ (decelerated expansion) is ruled out around 1.5σ c.l.¹.

Our results for kinematic model are plotted in Figs.(3a) and (3b). In Fig.(3a) the nonfilled contours are for 68.3%, 95.4% and 99.73% c.l.. By using exclusively the SNe Ia data (black solid line), we obtain $q_0 \leq 0$ around 68.3% c.l., but within 95.4% a decelerated universe is allowed by the data. For 99.73% no limit is obtained within the parameter space. In particular, the Einstein-de Sitter model ($q_0 = 1/2$) is allowed within 95.4% c.l.. As one may see, the SNe Ia data alone support a decelerated expansion within 68.3% c.l. if some cosmic absorption mechanism is present. By using exclusively the GRB data (red dash-dotted line), we obtain $q_0 \geq -0.75$ for 68.3% and $q_0 \geq -2.23$ for 95.4%. The best fit for

¹ In figs. 4a and 4b the blue curves are non-Gaussian, so the horizontal black lines provide only approximate values for the intervals of 1 and 2 σ c.l..

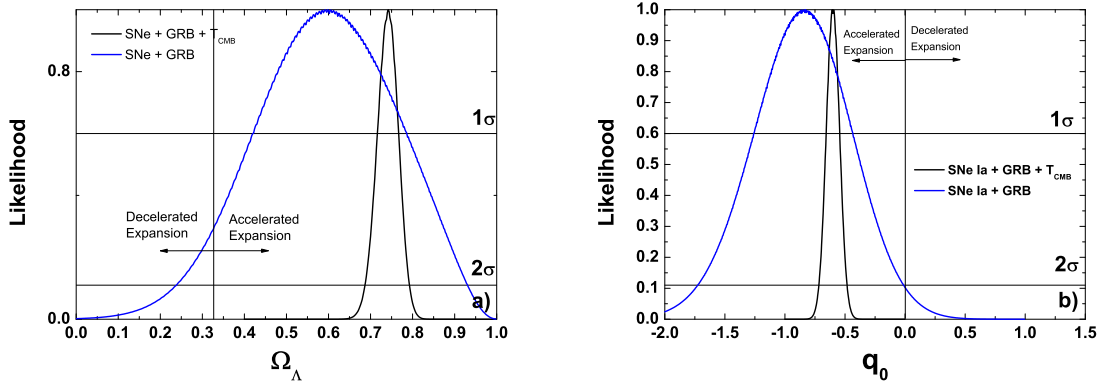


FIG. 4: In Fig.(a) we plot the likelihoods for Ω_Λ by marginalizing on ε parameter by using only SNe Ia plus GRB observations (blue line) and SNe Ia, GRBs plus $T_{CMB}(z)$ (black line). In Fig.(b) we plot the likelihoods for q_0 by marginalizing on ε parameter by using only SNe Ia plus GRBs observations (blue line) and SNe Ia, GRBs plus $T_{CMB}(z)$ (black line). The horizontal lines correspond to 1σ c.l. (68.3%) and 2σ c.l. (95.4%).

the absorption parameter in this case is: $\varepsilon = 0.18$. The joint analysis is plotted in the filled regions. Then, by using SNe Ia and GRB observations (filled region), one may see that a decelerated universe is ruled out by the data around 95.4% c.l.. We obtain $q_0 = -0.80^{+0.40+0.85}_{-0.45-0.90}$ (two free parameters).

Again, from $T_{CMB}(z)$ data, the absorption parameter is $\varepsilon = -0.02 \pm 0.04 \pm 0.07$ for 68.3% and 95.4% c.l. and no limit on q_0 is obtained. On the other hand, in a joint analysis involving SNe Ia, GRB data as well as $T_{CMB}(z)$, tighter limits on the (q_0, ε) plane are obtained and a cosmic acceleration is allowed with a high confidence level (filled region) even if there is some cosmic achromatic absorption mechanism. In this case we obtain: $q_0 = -0.62 \pm 0.1 \pm 0.15 \pm 0.27$ for 68.3%, 95.4% and 99.99% c.l.. In Fig.(4b) we plot the likelihood of q_0 by marginalizing on the ε parameter. The horizontal lines correspond to 1σ c.l. (68.3%) and 2σ c.l. (95.4%). Now, as one may see, the intervals of q_0 by using SNe Ia, GRBs and $T_{CMB}(z)$ data (black line) are fully within those supporting the cosmic acceleration: $q_0 < 0$. By considering only SNe Ia and GRB observations we obtain that $q_0 > 0$ is ruled out at 2σ c.l..

V. CONCLUSIONS

As it is well known, the dimming of the distant SNe Ia has been interpreted as a consequence of the present accelerated stage of evolution of the Universe. However, such an interpretation depends on a assumption of a transparent universe. In fact, an absorption source leads to a reduction of the photon number from a luminosity source by a factor of $e^{-\tau(z)}$ and, consequently, an increase of its inferred luminosity distance. We have considered $\tau(z) = 2 \ln(1+z)^\varepsilon$, where $\tau(z)$ denotes the opacity between an observer at $z = 0$ and a source at z .

In this work, we have reviewed the well-known result in which only SNe Ia data in a flat Λ CDM model allows the Einstein-de Sitter model (without acceleration) if some opacity source exists (see Fig.2a, black solid line). Moreover, by considering a flat kinematic approach, we have also verified that a positive deceleration parameter ($q_0 > 0$) is allowed within 95.4% (see Fig. 3a, black solid line). However, by considering a joint analysis of SNe Ia along with gamma-ray burst data, which is also affected if some cosmic opacity source is present, we have shown that observations rule out a decelerated universe ($q_0 > 0$) at 95.4% c.l. even in the presence of cosmic opacity (see Fig.4b). We have also obtained that $\Omega_\Lambda \geq 0.33$ is favored by these data in flat Λ CDM model (see Fig.4a). In these figures we have marginalized on the ε parameter.

On the other hand, under the assumption of an absorption probability that is independent of photon

wavelength, we have added $T_{CMB}(z)$ measurements to the analyses via a deformed temperature evolution law, and the cosmic acceleration evidence is reinforced (see filled contours in Figs. 2b and 3b). These joint analyses were performed by using the following deformed equations related to the cosmic distance duality relation and the evolution law of CMB: $D_L D_A^{-1} = (1+z)^{2+\varepsilon}$ and $T_{CMB}(z) = T_0(1+z)^{1-\beta}$, where $\beta = -\frac{2}{3}\varepsilon$ if one considers an absorption probability that is independent of photon wavelength. It is important to stress that such an assumption is well verified for current analyses by using observational data at different wavelengths (see Table I). Finally, it is notable that three different types of observations that are affected by cosmic opacity provide an accelerated universe when analyzed together in a framework without the assumption of cosmic transparency.

Acknowledgments

RFLH acknowledges financial support from CNPq (No. 303734/2014-0). SHP acknowledges financial support from CNPq - Conselho Nacional de Desenvolvimento Científico e Tecnológico, Brazilian research agency, for financial support, grants number 304297/2015-1 and 400924/2016-1. One of the author (DJ) acknowledges the support provided by IUCAA (Pune) under the visiting Associateship Programme where part of work has been done.

-
- [1] A. G. Riess *et al.*, *Astronomical J.* 116, 1009 (1998).
 - [2] S. Perlmutter *et al.*, *Astrophys. J.* 517, 565 (1999).
 - [3] B. S. Sherwin *et al.*, *Phys. Rev. Lett.* 107, 021302 (2011).
 - [4] C. Blake *et al.*, *Mon. Not. R. Astron. Soc.* 425, 405 (2012).
 - [5] P. A. R. Ade *et al.*, *A&A* 13, 594 (2016).
 - [6] D. H. Weinberg *et al.*, *Phys. Rep.* 530, 87 (2013).
 - [7] R. R. Caldwell and M. Kamionkowski, *Ann. Rev. Nucl. Part. Sci.* 59, 397 (2009).
 - [8] M. Kunz and D. Sapone, *Phys. Rev. Lett.* 98, 121301 (2007).
 - [9] E. Bertschinger and P. Zukin, *Phys. Rev. D* 78, 024015 (2008).
 - [10] A. De Felice and S. Tsujikawa, *LRR*, 13, 1 (2010).
 - [11] P. S. Drell, T. J. Loredo, and I. Wasserman, *Astrophys. J.* 530, 593 (2000).
 - [12] F. Combes, *NewAR* 48, 583 (2004).
 - [13] I. Zehavi *et al.*, *Astrophys. J.* 503, 483 (1998).
 - [14] A. Conley *et al.*, *Astrophys. J.* 664, L13 (2007).
 - [15] A. Goobar, L. Bergstrom, and E. Mortsell, *Astronon. Astrophys.* 384, 1 (2002).
 - [16] A. G. Riess *et al.*, *Astrophys. J.* 607, 665 (2004).
 - [17] B.A. Basset and M. Kunz, *Phys. Rev. D* 69, 101305 (2004).
 - [18] A. Moss, J. P. Zibin, and D. Scott, *Phys. Rev. D* 83, 103515 (2011).
 - [19] B. Menard *et al.*, *Mon. Not. R. Astron. Soc.* 405, 1025 (2010).
 - [20] N. Imara and A. Loeb, *Astrophys. J. Lett.* 816, L16 (2016).
 - [21] R. McKinnon, P. Toorey, and M. Vogelsberger, *Mon. Not. R. Astron. Soc.* 457, 3775 (2016).
 - [22] A. Goobar Ariel, B. Leibundgut, *ARNPS*, 61, 251 (2011).
 - [41] J. Khoury and A. Weltman, *Phys. Rev. Lett.* 93, 171104 (2004).
 - [24] C. Burrage, *Phys. Rev. D* 77, 043009 (2008).
 - [25] A. Avgoustidis, L. Verde, and R. Jimenez, *JCAP* 0906, 012 (2009).
 - [26] A. Avgoustidis, C. Burrage, J. Redondo, L. Verde, and R. Jimenez, *JCAP*, 1010, 024 (2010).
 - [27] J. Jaeckel, and A. Ringwald, *Ann. Rev. Nucl. Part. Sci.* 60, 405 (2010).
 - [28] P. Tiwari, *Phys. Rev. D* 86, 115025 (2012).
 - [29] J. A. S. Lima, J. V. Cunha, and V. T. Zanchin, *Astrophys. J. Lett.* 742, L26 (2011).
 - [30] I. M. H. Etherington, *Phil. Mag.* 15, 761 (1933); reprinted in *Gen. Rel. Grav.* 39, 1055 (2007).
 - [31] S. More, J. Bovy, and D. W. Hogg, *Astrophys. J.* 696, 1727 (2009).

- [32] R. Nair, S. Jhingan, and D. Jain, JCAP 12, 028 (2012).
- [33] R. F. L. Holanda and V. C. Busti, Phys. Rev. D, 89, 103517 (2014).
- [34] R. F. L. Holanda, J. C. Carvalho, and J. S. Alcaniz, JCAP 1304, 027 (2013).
- [35] K. Liao, A. Avgoustidis, and Z. Li, Phys. Rev. D, 92, 123539 (2015).
- [36] Z. Li *et al.*, Phys. Rev. D, 87, 10 (2013).
- [37] J. F. Jesus, R. F. L. Holanda, and M. A. Dantas, Gen. Relativ. Gravit. 49, 150 (2017).
- [38] J. C. Mather *et al.*, Astrophys. J. 420, 439 (1994).
- [39] D. J. Fixsen *et al.*, Astrophys. J. 473, 576 (1996).
- [40] D. J. Fixsen, Astrophys. J. 707, 916 (2009).
- [41] J. Chluba, Mon. Not. R. Astron. Soc. 443, 1881 (2014).
- [42] J. M. Overduin, and F. I. Cooperstock, Phys. Rev. D 58, 043506 (1998).
- [43] J. A. S. Lima, A. I. Silva, and S. M. Viegas, Mon. Not. R. Astron. Soc. 312, 747 (2000).
- [44] A. Aguirre and Z. Haiman, Astrophys. J. 532, 28 (2000).
- [45] M. G. Hauser and E. Dwek, ARAA 39, 249 (2001).
- [46] M. Dijkstra and A. Loeb, Mon. Not. R. Astron. Soc. 397, 1976 (2009).
- [47] A. Mirizzi, G. G. Raffelt, and P. D. Serpico, Phys. Rev. D 72, 2 (2005).
- [48] A. Hees, O. Minazzoli, J. Larena, Phys. Rev. D 90, 12 (2014).
- [49] R. F. L. Holanda, K. N. N. O. Barros, Phys. Rev. D 94, 023524 (2016).
- [50] R. F. L. Holanda, S. H. Pereira, Phys. Rev. D 94, 104037 (2016).
- [51] R. F. L. Holanda, S. H. Pereira, S. Santos-da-Costa, Phys. Rev. D 95, 084006 (2017)
- [52] R. F. L. Holanda, S. H. Pereira, V. C. Busti, C. H. G. Bessa, CQG 34, 195003 (2017).
- [53] R. Fabbri and F. Melchiorri, and V. Natale, Astrophys. S. Sci. 59, 223 (1978).
- [54] Y. Rephaeli, Astrophys. J. 241, 858 (1980).
- [55] R. Srianand *et al.*, Nature 408, 931 (2000).
- [56] G. Luzzi *et al.*, Astrophys. J. 705, 1122 (2009).
- [57] G. Luzzi *et al.*, JCAP 09, 011 (2015).
- [58] G. F. R. Ellis, R. Poltis, J.-P. Uzan, A. Weltman, Phys. Rev. D 10, 87 (2013).
- [59] A. Avgoustidis, G. Luzzi, C. J. A. P. Martins, and A. M. R. V. L. Monteiro, JCAP 02, 013 (2012).
- [60] P. Noterdaeme *et al.*, Astron. Astrophys. 526, L7 (2011).
- [61] A. Avgoustidis, R. T. Gnova-Santos, G. Luzzi, C. J. A. P. Martins, Phys. Rev. D 93, 043521 (2016).
- [62] M. Betoule *et al.*, Astron. Astrophys. A22, 568 (2014).
- [63] M. Demianski, E. Piedipalumbo, D. Sawant, L. Amati, Astronon. Astrophys., 598, A112 (2017).
- [64] M. Chavallier and D. Polarski, Int. J. Mod. Phys. D 10, 213 (2001).
- [65] E. V. Linder, Phys. Rev. Lett. 90, 091301 (2003).
- [66] B. Santos, J. C. Carvalho and J. S. Alcaniz, Astrop. Phys. 35, 17 (2011).
- [67] J. A. S. Lima, Phys. Rev. D 54, 2571 (1996).
- [68] S. Rasanen, J. Valiviita, and V. Kosonen, JCAP 04, 050 (2016).
- [69] A. B. Mantz *et al.*, MNRAS **440**, 2077 (2014).
- [70] S. W. Allen *et al.*, MNRAS **383**, 879 (2008).
- [71] R. F. L. Holanda, Kamilla V. R. A. Silva, V. C. Busti, (2017), arXiv:1706.08463.
- [72] J. Guy *et al.* Astron. Astrophys. 466, 11 (2007).
- [73] L. Amati *et al.*, A&A, 390, 81 (2002)
- [74] G. Hurier, N. Aghanim, M. Douspis and E. Pointecouteau, Astron. Astrophys. 561, A143 (2014).
- [75] R. Srianand, P. Noterdaeme, C. Ledoux, and P. Petitjean, Astron. Astrophys. 482, L39 (2008).
- [76] P. Noterdaeme, P. Petitjean, R. Srianand, C. Ledoux, and S. Lopez, Astron. Astrophys. 526, L7 (2011).
- [77] J. Cui, J. Bechtold, J. Ge and D. M. Meyer, Astrophys. J. 633, 649 (2005).
- [78] J. Ge, J. Bechtold and J. H. Black, Astrophys. J. 474, 67 (1997).
- [79] R. Srianand, P. Petitjean and C. Ledoux, Nature (London) 408, 931 (2000).
- [80] P. Molaro, S. A. Levshakov, M. D. Zavatsky, and S. D’Odorico, Astron. Astrophys. 381, L64 (2002).
- [81] A. C. C. Guimares, J. V. Cunha, J. A. S. Lima, JCAP 0910, 010 (2009).
- [82] D. Rapetti, S. W. Allen, M. A. Amin, and R. D. Blandford, Mon. Not. R. Astron. Soc. 375, 1510 (2007).